





TEMPLATE

9GBOE21A10

Parts included in this package:

FU	Fuselage	Page	2
WB	Wing Box	Page	2
TV	Vertical Stabilizer	Page	2
TH	Horizontal Stabilizer	Page	2
NG	Nose Landing Gear	Page	2
WG2	Wing, Underside, Port	Page	3
WG3	Wing, Underside, Starboard	Page	3
WG1	Wing, Upper	Page	3
WF	Wing Fairings	Page	3
ΕI	Engine Interiors	Page	3
EC	Engine Cowlings	Page	3
MG	Main Landing Gear	Page	3

BOEING 737-700

For best results, we recommend that this package be printed on the following paper stocks:

Pages 2-3 Model Glossy 801bs

This is a genuine, official Airigami design. This design is provided free-ofcharge - you should never, ever pay for this design. However, we strongly urge you to consider donating to Airigami at www.papieravion.org. Airigami was established so that the joy of airline modeling can be available to everybody. Please consider making a donation of \$5, \$20, \$50 or whatever you can to help keep Airigami alive and, best of all, free.

INSTRUCTIONS

For instructions on how to build this model, refer to manual INSTRUCTIONS 1A



Paper-based scale model design system Copyright © 2001-2021 - James Messner / Airigami. Airline designs and logos are reproduced for Fair Use educational and informational purposes. All logos and designs remain the property of their respective copyright and trademark owners.

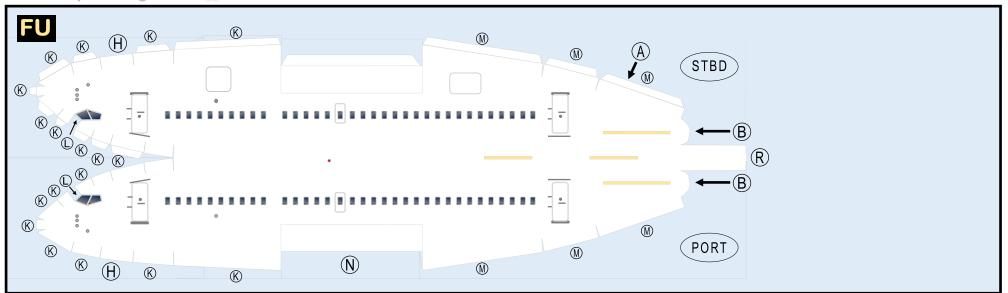


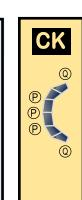


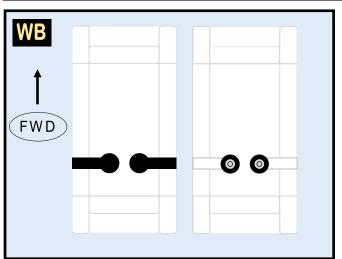
BOEING 737-7WL / TEMPLATE

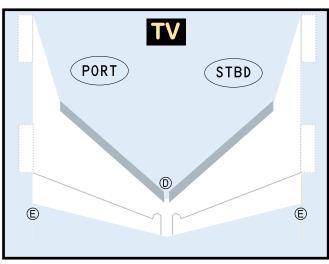
9GBOE21A10

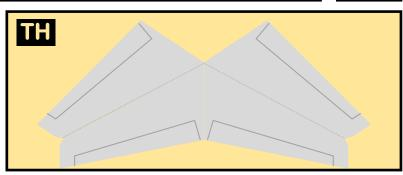
Paper-based scale model design system Copyright © 2021 — Airigami / Airline designs and logos are reproduced for Fair Use educational and informational purposes. USE OF THIS TEMPLATE FOR FINANCIAL GAIN IS PROHIBITED.

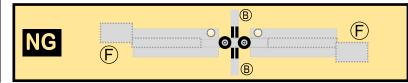


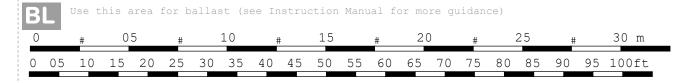












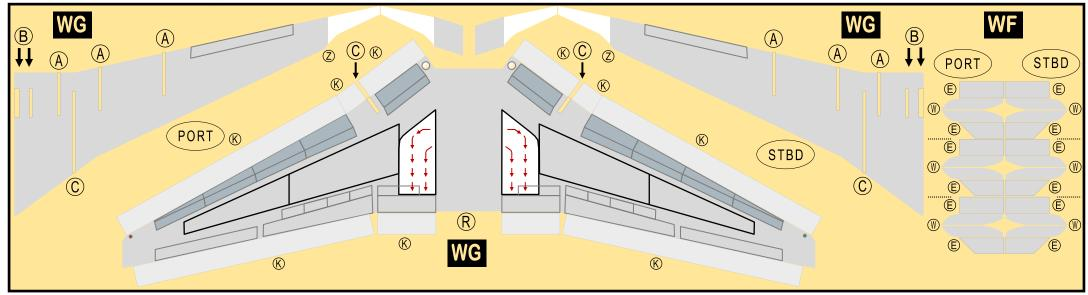


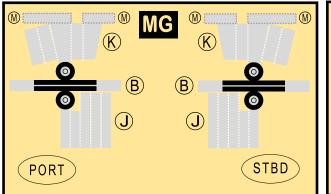


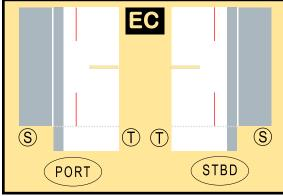
BOEING 737-7WL / TEMPLATE

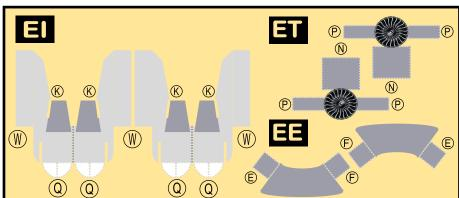
9GBOE21A10

Paper-based scale model design system Copyright © 2021 — Airigami / Airline designs and logos are reproduced for Fair Use educational and informational purposes. USE OF THIS TEMPLATE FOR FINANCIAL GAIN IS PROHIBITED.









BL	Use t	this a	area	for h	oallas	st (s	ee Ir	nstru	ction	Manu	al fo	or mo	re gu	idan	ce)				
0	#	0	5	#		10	‡	ŧ	15		#	2()	#		25	#		30 m
0 05	10	15	20	25	30	35	40	45	50	55	60	65	70	75	80	85	90	95	100ft

